

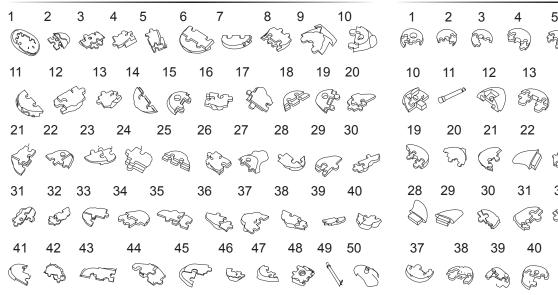


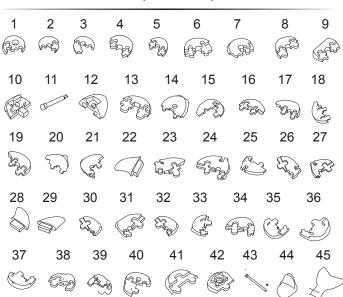
Item # 30963 AGES 12+

## INSTRUCTIONS

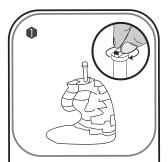
- 1. Please count and make sure all pieces are present before assembly.
- 2. The pole pieces are delicate. To prevent damage, do not use excessive force.
- 3. Assemble crystal puzzle by putting the puzzle pieces together in the order shown below.
- 4. Missing a piece? Email info@ugames.com or call (415) 503-1600 with missing piece number.

Part A Waves: 50 pieces Part B Dolphin: 45 pieces





## HINTS



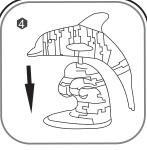
Please assemble the wave puzzle pieces until #48. Insert the center pole and tighten. Add the last piece of the wave, #50.



Please assemble the caudal until #10. Insert the shorter center pole and tighten.



Please remember to insert the fins during the assembly. Assemble until #42, insert the longer center pole and tighten. Put on the head and then the tail.



Place the dolphin on the waves.

