
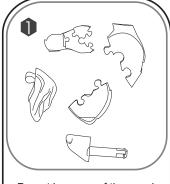
Item # 30903 AGES 12+

## INSTRUCTIONS

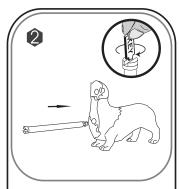
- 1. Please count and make sure all pieces are present before assembly.
- 2. The pole pieces are delicate. To prevent damage, do not use excessive force.
- 3. Assemble crystal puzzle by putting the puzzle pieces together in the order shown below.
- 4. Missing a piece? Email info@ugames.com or call (415) 503-1600 with missing piece number.



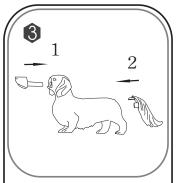
## HINTS



Do not lose any of the puzzle pieces.



After assembling piece #33, insert the center pole #34 and tighten with the key enclosed.



After assembling #39, insert #40 (muzzle) from the front and insert #41 (tail) from back.

