Dumbo





INSTRUCTIONS AGES 12+

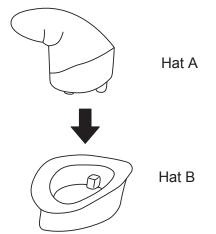
INSTRUCTIONS

- 1. Please count and make sure all pieces are present before assembly.
- 2. The pole pieces are delicate. To prevent damage, do not use excessive force.
- 3. Assemble crystal puzzle by putting the puzzle pieces together in the order shown below.
- 4. Piece numbers are not necessarily in the order of assembly. Some pieces do not have numbers.
- 5. Missing a piece? Email info@ugames.com or call (415) 503-1600 with missing piece number.


STEP	PIECE #	STEP	PIECE #
1	24	23	16
2	Tail	24	25
3	14	25	19
4	3	26	22
5	18	27	Nose
6	27	28	20
7	9	29	8
8	29	30	2
9	4	31	Right ear
10	26	32	Left ear
11	R front leg	33	13
12	L front leg	34	10
13	7	35	30
14	21	36	17
15	5	37	11
16	1	38	Stick
17	15	39	Hat A
18	6	40	Hat B
19	23		
20	12		
21	Collar		
22	28		

HINTS

Insert, Hat A into Hat B, to make one Hat. Then put it on top of the head.




Refer to the pictures below to distinguish front legs. They are very similar.



R Front Leg

L Front Leg





© Disney © 2018 HANAYAMA CO.,LTD. Japan All Design and Copy Rights Reserved. This product is produced and distributed under license of Beverly Enterprises Inc. & Jeruel Ind.Co.Ltd. © 2018 University Games Corporation, San Francisco, CA 94110. All Rights Reserved. See our entire line of games and puzzles at:

