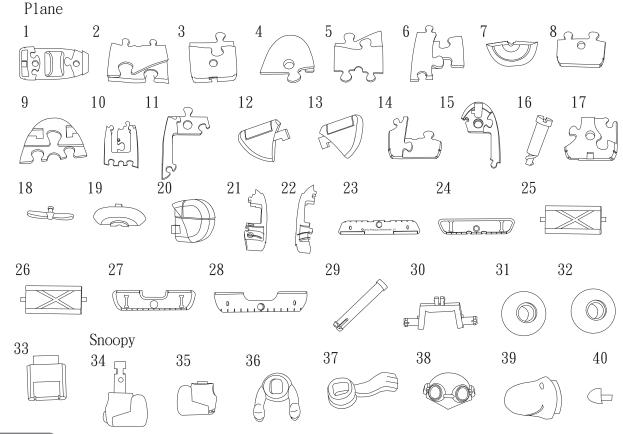
ORIGINAL 35 CRYSTAL PUZZLES



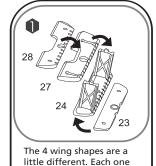
Item # 30998 AGES 12+

INSTRUCTIONS

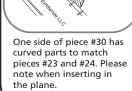
- 1. Please count and make sure all pieces are present before assembly.
- 2. The pole pieces are delicate. To prevent damage, do not use excessive force.
- 3. Assemble crystal puzzle by putting the puzzle pieces together in the order shown below.
- 4. Missing a piece? Email info@ugames.com or call (415) 503-1600 with missing piece number.

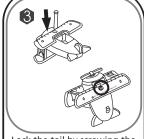


HINTS



has a specific position.





Lock the tail by screwing the small pole piece #16 with the key enclosed. Lock the front by pressing piece #29 through the bottom of the wing piece #23.



Insert nose piece #40 to match the pin and hole shape .

