

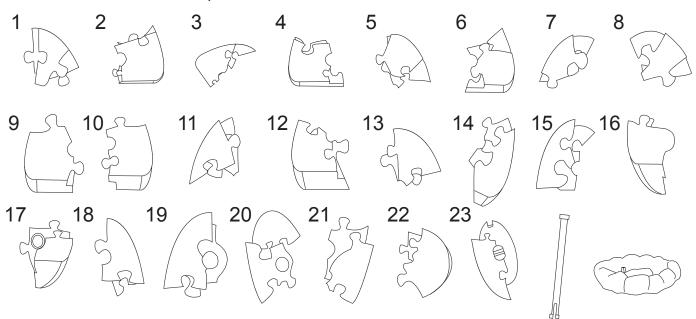


Item # 30923 AGES 12+

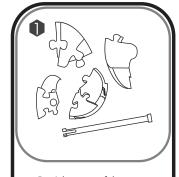
## INSTRUCTIONS

- 1. Please count and make sure all pieces are present before assembly.
- 2. The pole pieces are delicate. To prevent damage, do not use excessive force.
- 3. Assemble crystal puzzle by putting the puzzle pieces together in the order shown below.
- 4. Missing a piece? Email info@ugames.com or call (415) 503-1600 with missing piece number.

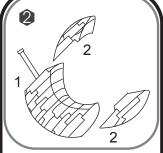
There are two of all numbered pieces shown below.



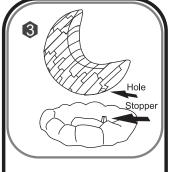
## HINTS



Don't lose any of the puzzle pieces.



- 1) Complete the body of the Moon (center part), and insert the center pole to lock all of the puzzle pieces.
- 2) Complete the 4 pieces #20 23 (2 sets top part & bottom part) and fix to the body of the moon.



Put the Moon on the Cloud tray and note there is a stopper to fix the moon in position.

