


Item # 30943 AGES 12+

## INSTRUCTIONS

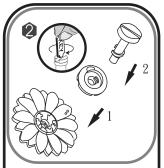
- 1. Please count and make sure all pieces are present before assembly.
- 2. The pole pieces are delicate. To prevent damage, do not use excessive force.
- 3. Assemble crystal puzzle by putting the puzzle pieces together in the order shown below.
- 4. Missing a piece? Email info@ugames.com or call (415) 503-1600 with missing piece number.



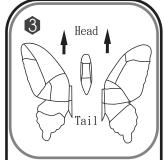
## HINTS



Don't lose any of the puzzle pieces.



After assembling piece #19, put #20 on it and insert the center pole. Tighten with the key enclosed.



After completing the wings, slide the wings into the body from the tail.



Put the butterfly on the flower by inserting the pin into the flower.

