Windmill

Item # 30969

## INSTRUCTIONS

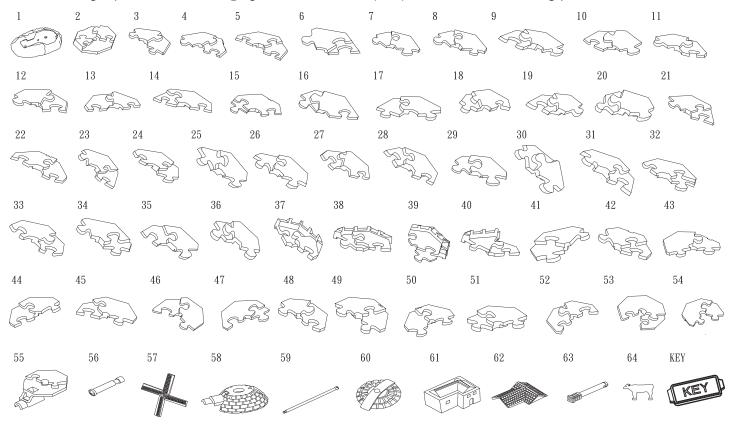
- 1. Please count and make sure all pieces are present before assembly.
- 2. The pole pieces are delicate. To prevent damage, do not use excessive force.
- 3. Assemble crystal puzzle by putting the puzzle pieces together in the order shown below.

 $\Delta 1$ 

4. Missing a piece? Email info@ugames.com or call (415) 503-1600 with missing piece number.

Fι

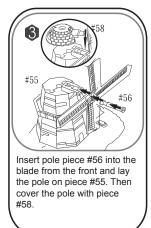
15

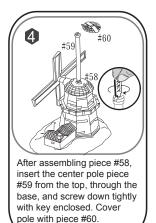






Insert pole piece #63 into the small house to lock it to the base. Pole must be inserted in the direction pictured above.





INSTRUCTIONS

AGES 12+

