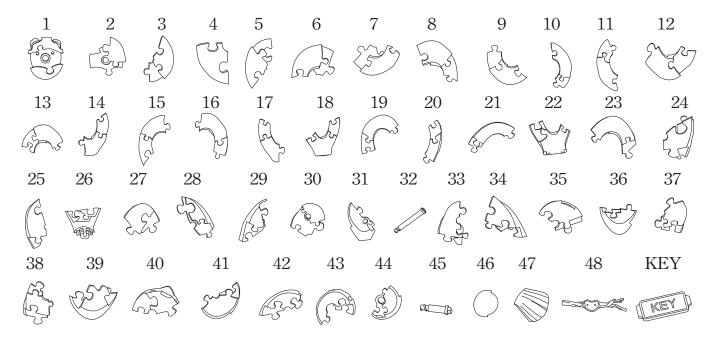


Item # 30946

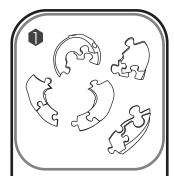
AGES 12+

INSTRUCTIONS

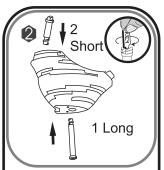
- 1. Please count and make sure all pieces are present before assembly.
- 2. The pole pieces are delicate. To prevent damage, do not use excessive force.
- 3. Assemble crystal puzzle by putting the puzzle pieces together in the order shown below.
- 4. Missing a piece? Email info@ugames.com or call (415) 503-1600 with missing piece number.



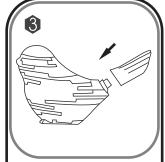
HINTS



Don't lose any of the puzzle pieces.



After assembling piece #31, insert the long center pole #32. Turn it tightly with the key enclosed. When assembling piece #44, insert the short center pole #45 and turn it tightly. Then cover it with #46.



After assembling the bird's body part, slide the tail into the body from the back.



Put the bird on the limb by inserting the pins. Add the eye labels.

