

4x

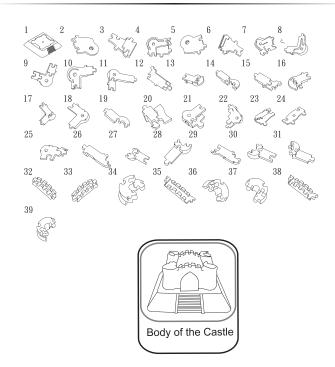
Item # 30956 AGES 12+

INSTRUCTIONS

- 1. Please count and make sure all pieces are present before assembly.
- 2. The pole pieces are delicate. To prevent damage, do not use excessive force.
- 3. Assemble crystal puzzle by putting the puzzle pieces together in the order shown below.
- 4. Missing a piece? Email info@ugames.com or call (415) 503-1600 with missing piece number.

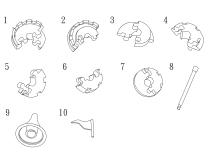
Part A Body of the Castle: 39 pieces

Part B Tower: 40 pieces (each numbered piece has 4 pieces)







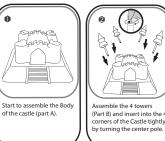


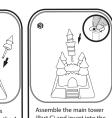


HINTS

- Castle has 2 packages of puzzle pieces; one large bag for the Castle and a small bag for the flags.
- Please count and check all of the puzzle pieces before you assemble.
- After assembling each part, please follow the below instructions to complete the Castle.

INSTRUCTIONS







through the tray and tight by turning the center pole

Put the flags on the top of

