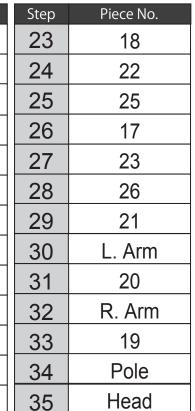


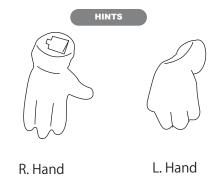


## INSTRUCTIONS

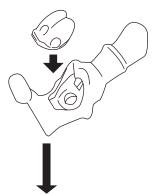
- 1. Please count and make sure all pieces are present before assembly.
- 2. The pole pieces are delicate. To prevent damage, do not use excessive force.
- 3. Assemble crystal puzzle by putting the puzzle pieces together in the order shown below.
- 4. Piece numbers are not necessarily in the order of assembly. Some pieces do not have numbers.
- 5. Missing a piece? Email info@ugames.com or call (415) 503-1600 with missing piece number.

Step		Piece No.
1		5
2		6
3	Right	13
4	Leg	16
5		12
6		14
7		10
8		11
9	Left	9
10	Leg	7
11		15
12		8
13	Set both legs	29
14	Set bott legs	28
15	I Arm	2
16	L. Arm assemble first	1
17	assemble ilist	Left Hand
18		3
19		4
20	R. Arm	Right Hand
21	assemble first	27
22		24





How to assemble the head



Place right ear here Place left ear here

